



# **Class** A: The Leader in Affordable Luxury!

The Trail-Lite Class A motorhome pampers you in comfort at a price that's comfortable, too. With the look and feel of a high priced unit, the Trail-Lite Class A offers value-packed affordability. The luxurious interior is designed with a creative combination of beauty, comfort, and practical function. Residential style furnishings and convenience features abound accented with plush fabrics and rich mortise and tenon-framed cabinetry. On the outside, the smooth fiberglass exterior commands respect with high-end front and rear fiberglass end caps and sidewalls that are vacuum-bond laminated for superior strength. The large exterior pass-through basement storage with roto-cast compartments allows easy access to equipment and supplies. Whether you're embarking on a cross-country trek or a weekend get-away, the Trail-Lite Class A delivers outstanding value with first class style.



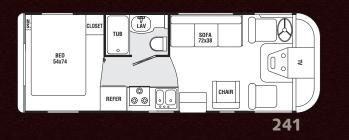


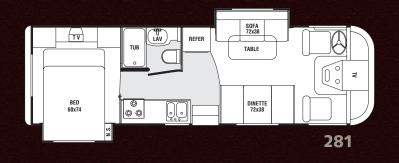


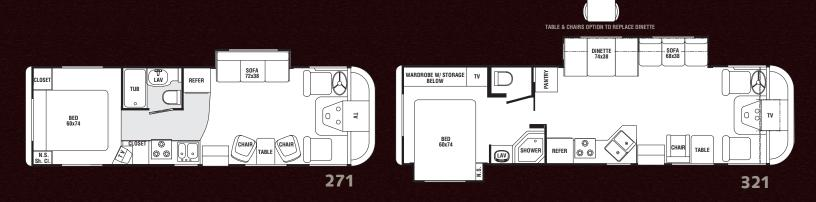




## Floor Plans & Specifications







SPECIFICATIONS	241	271	281	321
Workhorse Engine	8.1	8.1	8.1	8.1
Wheel Base	158″	190″	190″	208″
GVWR	15,000	15,000	15,000	17,000
GAWR (Front)	6,000	6,000	6,000	6,000
GAWR (Rear)	10,000	10,000	10,000	11,000
GCWR	19,000	19,000	19,000	22,000
Exterior Length w/o Ladder	25'-11"	29'-4"	29'-4"	33'-4"
Exterior Height w/AC	11'-9"	11'-9"	11'-9"	11'-9"
Exterior Width	99"	99"	99"	99"
Interior Width	95-1/2"	95-1/2"	95-1/2"	95-1/2"
Interior Height	79"	79"	79"	79"
Fuel Workhorse (Gal.)	40	40	40	75
LPG (Pounds)	68	68	68	68
Fresh Water (Gal.)	56	56	56	56
Waste Water (Gal.)	40	40	40	40
Gray Water (Gal.)	40	40	40	40
Furnace BTU's	35,000	35,000	35,000	35,000

Weights are approximate and based on standard features. Optional equipment is not included.



## Standards & Options

• Back-Up Monitor

• Day/Night Shades

• Deluxe CD Player

• DVD Video Package

• Folding Range Cover

Heated Holding Tanks

Heated Power Mirrors

Mor/Ryde<sup>®</sup> Suspension\*

Rear Window-Required

• Slide-Out Awnings (Forced)

Stainless Steel Wheel Inserts

Banyon

Our 58 acre complex in Warsaw, Indiana

Your Dealer:

Harvest Tan

• Thermo-Pane Windows • Trailer Hitch w/Wire

VCR Video Package

• Power Driver's Seat Raised Panel Refer Front

Half Time Microwave Oven

• Large Double Door Refrigerator

• Shower or Tub One-Piece Surround

Spare Tire (Non Crank Down 241 Only)

CSA Approval

• Electric Step

• Lower Paint

• Rear Ladder

Sink Covers

Telephone Jack

**Fabric Options** 

Floating

• Fantastic<sup>™</sup> Fan

• Bi-Fold Shower Door

Crank Down Spare Tire (N/A 241)\*

• Driver's Door w/Power Window

• Free Standing Dinette w/2 Standard and 2

Hide-A-Bed Sofa w/Innerspring Mattress (321)
High Gloss Gel Coat Fiberglass\*

Home Theatre Surround Sound System w/5
 Omni-Directional Speakers and Sub-Woofer\*

Folding Fabric Covered Chairs (321)\*

### Kitchen & Appliances

- 3 Burner Range Top
  Double Bowl Stainless Steel Kitchen Sink\*
  Flush Mount, Single Door Refrigerator
- Gooseneck Faucet
- Lighted Power Range Hood
- Monitor Panel
- Mortise and Tenon Overhead Doors
- Pedestal Dinette Table\*
- Raised Panel Cabinet Doors
- Self Edge Wood Edge Laminate Countertop (Kitchen/Dinette)\*

#### Interior

- Barrel Chair(s) (Where Applicable)
- Bedspreads, Pillows and Pillow Shams
  Decorative Wall Border Throughout
- Decorator Mirror\*
- Innerspring Mattress
- Mini Blinds with Decorative Valances
- Mirrored Cabinet Doors\*
- Plush Sofa and/or Dinette
- Soft Touch Padded Vinyl Ceiling\*
- Stain-Resistant Carpeting
- Wall Clock\*
- Welded Aluminum Dinette Frame\*

#### Bath

- 6 Panel Bath Door\*
- 12V Power Roof Vent (Bath Only)
- Hand Flush Commode
- Shower or Tub
- Skylight (Rectangular)

#### Entryway

- Bug Resistant Porch Light
- Deadbolt Door Lock
- Integrated Manual Step
- Large Upgraded Assist Grab Handle
- Non-Slip Rubber on Interior Entry Step
- White Trimmed Radius Top Entry Door

#### Chassis

- Bus Style Front Fiberglass Cap with Integrated Bumper • Emergency Start Switch
- Large Panoramic Windshield (Tinted)
  Radial Tires
- Rear High-End Fiberglass Cap
- Rear Mud Flaps
- Stainless Steel Wheel Covers
- Workhorse Chassis with Chevy V-8, 8.1L Engine

### Exterior

- Exterior Recept GFI Protected
- Laminated Crowned Roof
- Locking Exterior Storage Doors

## **R-Vision**, Inc.

2666 S. Country Club Drive Warsaw, IN 46580 www.trail-lite.com

- One Piece TPO Roof
- Pass Through Basement Storage
- Roto-Cast Storage Compartments
  Smooth White Fiberglass (.070 Filon Plus)
- Tinted Radius Corner Slider Windows

## Utilities

- 6 Gallon Gas Water Heater
- 12V Auxiliary Battery
- 12V Water Pump
- 30 Amp 120V Power Supply
- 35,000 BTU Elect. Ign. Furnace
- Battery Disconnect
- Carbon Monoxide Detector
- City Water Hook-Up
- "Command Central" Systems Monitor/Switch Panel\*
- Detachable Power Cord\*
  Exterior Utility Center\*
  Fire Extinguisher

- Generator Prep (Wire and Plumb)
- LP Gas Detector
- Pre-Wired for Roof A/C (Ducted)
- Pre-Wired for Satellite Hook-Up
- Smoke Detector
- Solid State 55 Amp 12V Power Converter
- TV Antenna/Cable Ready
- Water Heater Bypass

#### Cockpit

- 24" RCA TV in Front Overhead
  40 Gal. Fuel Tank Cap. (241, 271 and 281)
  75 Gal. Fuel Tank Cap. (321 Only)

- AM/FM Cassette Stereo
  Factory Air Conditioning, Cruise Control and Tilt Wheel with Power Steering
- Map Lights
- Pre-Wired for Back-Up Monitor
- Reclining/Swivel Captain's Chairs
- Side Mount Exterior Mirrors
- Sun Visors
- Windshield Privacy Drape

#### **Options**

- 3-Burner Range w/Oven
- 4-Point Leveling Jacks
- 4.0 Microlite Generator w/Auto Changeover
  5.5 Marquis Gold Generator (Requires

  - 50 Amp Service)
- 6 Gallon Gas/Elect. DSI Water Heater

• 13" Color TV (Bedroom - N/A 241) • 13.5K or 15K BTU Air Conditioner (Ducted)

As R-Vision constantly strives to improve our product, all specifications listed in this informative brochure are subject to change without notice or obligation. Photos may show optional equipment which is not included in the purchase price of the unit. Test drive and review a current model on your dealer's lot today. Optional paint shown on cover.

R-100-109

• 8 Cubic Foot Refrigerator\* • 11K A/C (Ducted in Bedroom)

• Auxiliary Defroster Fans

• 50 Amp Service

Awning

©2005 R-Vision, Inc.

\*NEW